
### **SMD Crystal Oscillator**

# FCXO-07D



- AT-cut crystal oscillator / 32.768 kHz.
- 1.6 × 1.2 × 0.7 mm Max. / 4.1mg (the smallest package in its class).
- Frequency tolerance ±7 ppm available.
- Operating supply current 0.03 mA Max. (the lowest in its class).
- Ceramic with metal lid sealed by patented Electron-Beam-Soldering.
- One of the best-selling models of our products.

#### APPLICATIONS

· Smart-meters, wireless-modules.

### ◆ STANDARD SPECIFICATIONS / ORDERING INFORMATION



(1) Type			
X7D			

(2) Nominal	Frequency
32.768 kHz	32768

(3) Supply Voltage		
1.8 ±0.18 V	18	
2.5 ±0.25 V	25	
3.3 ±0.33 V	33	
Other: 1 60 ~ 3 63 V	NN	

(4) Frequency Tolerance @ 25°C			
±7 ppm	Α	±20 ppm	D
±10 ppm	В	±30 ppm	E
±15 ppm	С	±50 ppm	F
		Other	N

ne tolerance of tuning-fork oscillators

(5) Operating	Fr	Frequency Temperature Characteristics (with reference to 25°C)			
Temperature	±10 ppm	±15 ppm	±20 ppm	±30 ppm	±50 ppm
-20 ~ +70°C	P1	P2	P3	P4	P5
-30 ~ +85°C	Q1	Q2	Q3	Q4	Q5
-40 ~ +85°C	-	R2	R3	R4	R5
Other	NN				

(6) Storage Temperature*1		
-40 ~ +85°C G		
-40 ~ +105°C	Н	
-55 ~ +125°C J		
Other N		

(7) Tape & Reel (φ180 mm)			
3000 pcs/reel X			
Other N			

<sup>\*1</sup> Not applicable to packing materials

(8) RIVER Use Only (As needed)

Common Parameter	Specification	Unit	Note
Operating Supply Current	0.03 Max.	mA	F = 32.768 kHz, V <sub>DD</sub> = 3.0V, No load
Stand-by Supply Current	3 Max.	μΑ	Stand-by = "L"
High-level Output Voltage	0.9VDD Min.	V	Іон = -1 mA
Low-level Output Voltage	0.1V <sub>DD</sub> Max.	V	IoL = +1 mA
Output Load	15 Max.	рF	-
Output Level	смоѕ	-	-
Duty Cycle	50 ±5	%	-
Rise / Fall Time	200 Max.	ns	10% VDD to 90% VDD level
Output Load Output Level Duty Cycle	CMOS 50 ±5	- %	

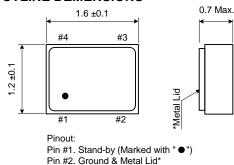
# 1/100 of the startup time of typical tuning fork oscillators

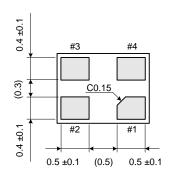
Common Paramete	er	Specification	Unit	Note
Startup Time		7.0 Max.	ms	V <sub>DD</sub> = 3.3 V
		10.0 Max.	ms	V <sub>DD</sub> = 1.8 V
(High)		0.7VDD Min.	٧	Output (pin #3) enabled
Stand-by (pin #1) Function	(Low)	0.3VDD Max.	v	Output (pin #3) disabled : High-Z

- The codes for the Ordering Number are indicated in blue, and the specifications are described in black.
- Not all combinations of options are available as standard.
- For specifications that include "Overall Frequency-Tolerance", please select "N" for the (4) Frequency Tolerance and let us know your specific requirements.
- For specifications other than those above, please contact our sales / website and let us know your specific requirements.

### **+ OUTLINE DEMENSIONS**

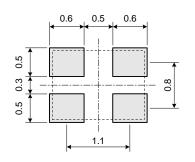
Pin #3. Output Pin #4. Vpp





### **+ LAND PATTERN**

Unit: mm



## **SIVER**